@ ⊑ா் Modular Economy *Power-D-Box*®

Description

The Economy *Power-D-Box*® is a compact 2RU power distribution system (2 rack units). The redundantly designed system accommodates 8335 or 8340-F magnetic or hydraulic-magnetic plug-in type circuit breakers. The busbars as well as the group signalisation are insulated in a moulded enclosure, so that live parts cannot be touched. Connection of loads is from the front via blade terminals which are protected against reverse polarity. Besides various preferred types, we can offer individual solutions, perfectly tailored to your application.



Features

- 19" power distribution system, made of aluminium
- Voltage rating DC 48 V, 65 V, 80 V
- Minus pole protected
- Optional power distribution systems (X8340-S02, X8340-S04, X8340-SZ4)
- Total current depending on integral power distribution system up to 80 A per supply.
- Load as per integral power distribution system up to 30 A per circuit breaker.
- Integral cable grip rail
- Optional accessories: load output connectors protected against reverse polarity, extracting tool, blind cover
- Application-specific assembly options, e.g. back-up fuse, separate circuits, redundant and non-redundant circuits etc. upon request

Your benefits

- Compact and service-friendly design
- Easy mounting in 19" and ETSI system cabinets by means of reversible flanges
- Reliable alarm management by means of group signalling
- Ease of system extension during operation thanks to plug-in type circuit protectors
- Redundant power supply ensures unrivalled system uptime

Preferred types - for more details on all configurations please see order numbering code

Preferred types are E-T-A products most frequently used by E-T-A customers. We manufacture E-T-A preferred types in particularly high

volumes. Our preferred types are supplied at shorter lead times than non-standard versions.

Preferred types	Short description
PDB-N-S2 12	Load current max. 132 A with 2 x 6 front-side load terminals
PDB-N-S2 16	Load current max. 132 A with 2 x 8 front-side load terminals
PDB-N-S4 08	Load current max. 160 A with 2 x 4 front-side load terminals
PDB-N-SZ 08	Load current max. 125 A with 2 x 4 front-side load terminals

Information online

For access to the latest documents please follow:

http://www.e-t-a.de/e702

Technical data 19" Power-D-Box® wide: 482,6 mm (19" Montage) height: 89 mm (2U) mounting depth: 288 mm material: aluminium Rated voltage DC 48 V; DC 65 V; DC 80 V Fire resistance (IEC 60695, Part 2-2) self-extinguishing

(ILC 00095, Fait 2-2)	Self-extiliguishing			
Details of power distribution system: X8340-S02				
Terminal design				
Supply feed (terminal block)	screw-terminal 650 mm², multistrand,			
	supply 635 mm ² with wire end ferrule additional blade terminals DIN 46244-A6,3x0,8			
Load (module)	blade terminals 6.3x0.8 load output terminal protected against reverse polarity front			
Signalling (module)	blade terminals DIN 46244-A4.8x0.8mm			
X8340-S04				
Load	20 A per position			
	80 A per module			

Technical data	
Terminal design	
Supply feed	screw terminal supply 625 mm ² multistrand,
Load and signalling	616 mm ² with wire end ferrule screw-less terminal 0.52.5 mm ² , multistrand, with wire end ferrule, on the front side
X8340-SZ4	
Load	25 A per position (30 A upon request) 150 A for the distribution system
Terminal design	
Supply feed	copper busbar 10 x 3 mm with hole ø 5.3 mm
Loads	current supply from the rear side blade terminals 6.3 x 0.8 mm, load output terminal protected against reverse polarity on front and rear side
Signalling	signalisation 6.3 x 0.8 mm plug-in direction as circuit breakers, opposite the main terminal side
Conformity	CE to EN62368-1

Preferred types

Preferred types are E-T-A products most frequently used by E-T-A customers. We manufacture E-T-A preferred types in particularly high

volumes. Our preferred types are supplied at shorter lead times than non-standard versions.

Preferred types	Short description
PDB-N-S2 12	Load current max. 132 A with 2 x 6 front-side load terminals
PDB-N-S2 16	Load current max. 132 A with 2 x 8 front-side load terminals
PDB-N-S4 08	Load current max. 160 A with 2 x 4 front-side load terminals
PDB-N-SZ 08	Load current max. 125 A with 2 x 4 front-side load terminals

Ordering information

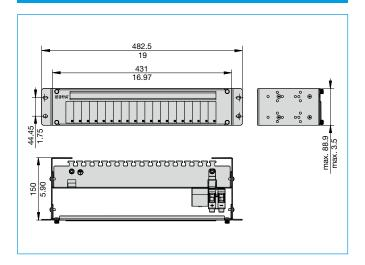
standard <i>Power-D-Box</i> ® 19" with interchangeable ETSI flange – 19"	
protected pole	
N negative pole protected	
Module	
S2 X8340-S02L/R103*	
S4 X8340-S0416-2*	
SZ X8340-SZ4R/L101-00*	
xx number of ways (total)	
PDB - N - S2 08 ordering example	
*technical data on www.e-t-a.de	

Custom designed versions

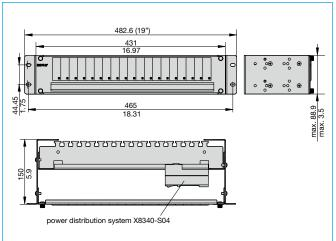
Looking for a version you cannot find in our ordering number code? Please get in touch. We will be pleased to find a solution for you.

© ೬೯% Modular Economy *Power-D-Box*®

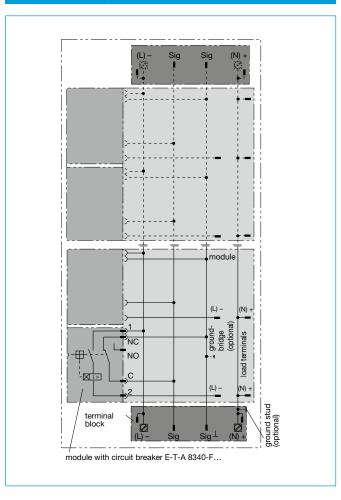
Dimensions PDB-N-S2



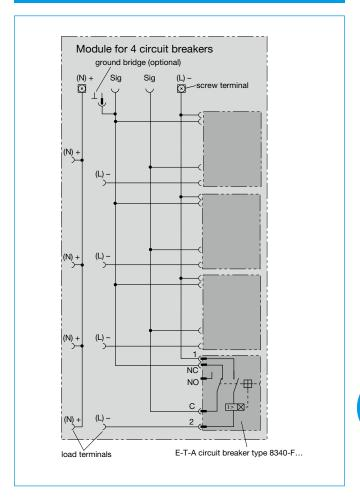
Dimensions PDB-N-S4



Schematic diagram PDB-N-S2



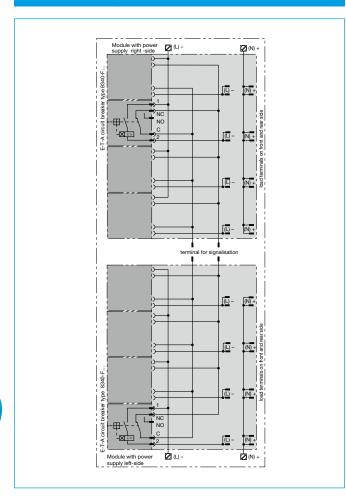
Schematic diagram PDB-N-S4



Dimensions PDB-N-SZ

482.6 (19") 431 16.97 465 18.31 465 18.31 Power distribution system X8340-SZ4

Schematic diagram PDB-N-SZ

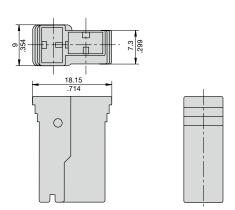


Accessories

Load output terminal protected against reverse polarity (set: 4 moulded sleeves, 8 blade terminals 6.3×0.8 mm)

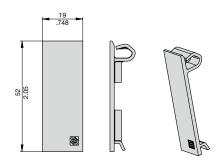
X 222 847 01 for cable cross section 0.7...2.0 mm² **X 222 625 01** for cable cross section 2.5...4.0 mm²

X 222 848 01 for cable cross section 4.0...6.0 mm²



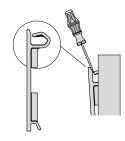
Blanking piece for Power-D-Box (circuit breaker types 8340, 8345)

Y 308 563 11



For removing the blanking piece:

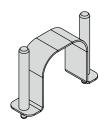
push in the screwdriver as shown below



Withdrawal tool (circuit breaker types 8340-F)

X 222 547 11





All dimensions without tolerances are for reference only. In the interest of improved design, performance and cost effectiveness the right to make changes in these specifications without notice is reserved. Product markings may not be exactly as the ordering codes. Errors and omissions excepted.